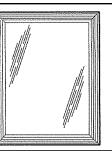
BRGAN STORAGE NuTone Solutions

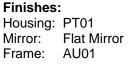
SPECIFICATION SHEET

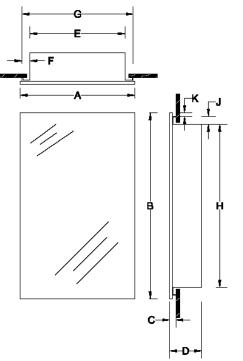
MONACO MEDICINE CABINET



FEATURES/TYPICAL SPECIFICATIONS

- Recess Mount Installation
 - Recommended Wall Opening Dimensions: 21-1/2" x 27-1/2" x 3-5/8"
- One piece, formed and welded 24 gauge steel body with baked on white paint finish
- Door back is 24 gauge steel with baked on white paint finish
- Wooden mirror frame with Brushed Gold tone finish
- 1/8" thick float glass mirror
- 26" piano hinge with 90° stop welded to the door back and mechanically fastened to the cabinet body
- Two magnetic door latches in the cabinet body align to stainless steel striker plates on the door back
- Two adjustable glass shelves
- Eight snap-in metal shelf brackets (4 per shelf)
- Reversible for left-hand or right-hand door swing
- Includes mounting screws





				DIMENSIONS IN INCHES*									
Model #		Desc	ription	Α	В	С	D	Е	F	G	Н	J	К
535224	MONACO 1DR 25X31 AU01 WB/ST GLADJ		25	31	2-3/4	6-1/8	21-1/8	1	23	27	1	1	
REFERENCE QTY. R			MARKS			Pro	iact						

REFERENCE	QTY.	REMARKS	Project	
			Location	
			Architect	
			Engineer	
			Contractor	
			Submitted by	Date

* All models and material specifications are subject to change or withdrawal without notice.

S1001_535224